## To what extent did the educator preparation program prepare this beginning teacher to:

Q4. To what extent were you prepared to effectively implement the discipline-management procedures approved by the campus?

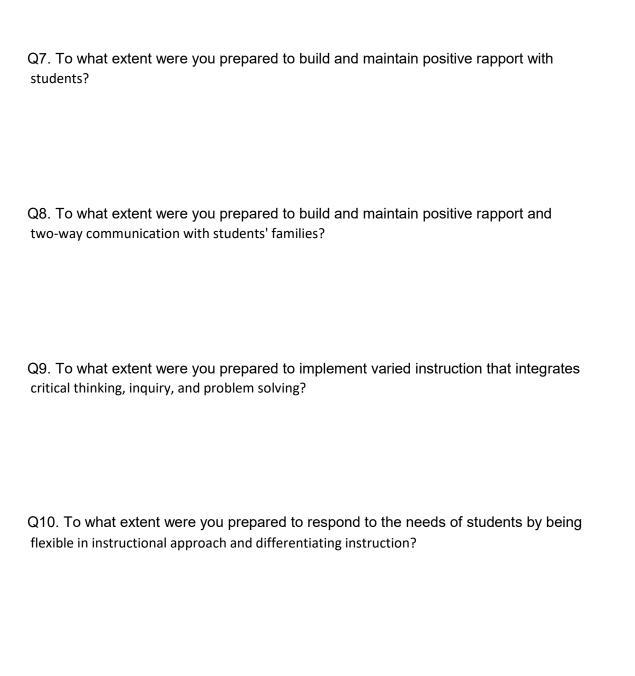
Q5. To what extent were you prepared to communicate clear expectations for achievement and behavior that promote and encourage self-discipline and self-directed learning?

Q6. To what extent were you prepared to provide support to achieve a positive, equitable, and engaging learning environment?

Survey Response Choices	2016-17
	n = 426
Well prepared	77%
Sufficiently prepared	21%
Not sufficiently prepared	2%
Not at all prepared	0%

Survey Response Choices	2016-17
	n = 426
Well prepared	85%
<ul> <li>Sufficiently prepared</li> </ul>	14%
<ul> <li>Not sufficiently prepared</li> </ul>	0%
Not at all prepared	0%

Survey Response Choices	2016-17
	n = 426
Well prepared	91%
Sufficiently prepared	8%
Not sufficiently prepared	0%
Not at all prepared	0%

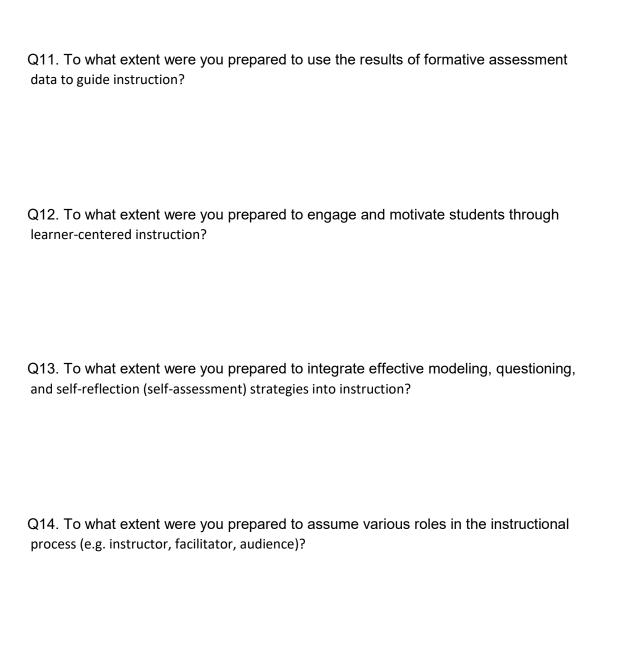


Survey Response Choices	2016-17
	n = 426
Well prepared	90%
<ul> <li>Sufficiently prepared</li> </ul>	10%
Not sufficiently prepared	0%
Not at all prepared	0%

Survey Response Choices	2016-17
	n = 426
Well prepared	74%
Sufficiently prepared	24%
Not sufficiently prepared	2%
Not at all prepared	0%

Survey Response Choices	2016-17
	n = 426
Well prepared	85%
Sufficiently prepared	15%
Not sufficiently prepared	0%
Not at all prepared	0%

	2016-17
Survey Response Choices	n = 426
Well prepared	85%
Sufficiently prepared	14%
Not sufficiently prepared	1%
Not at all prepared	0%

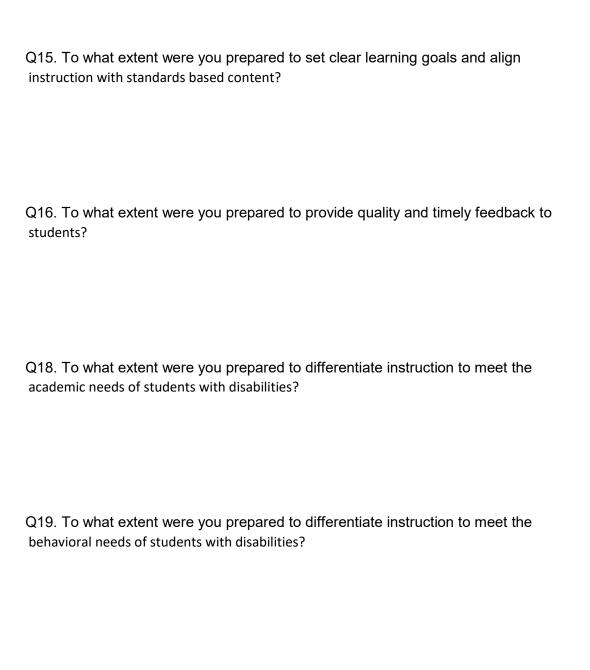


Survey Response Choices	2016-17
	n = 426
Well prepared	83%
Sufficiently prepared	16%
Not sufficiently prepared	1%
Not at all prepared	0%

Survey Response Choices	2016-17
	n = 426
Well prepared	88%
Sufficiently prepared	11%
Not sufficiently prepared	0%
Not at all prepared	0%

Survey Response Choices	2016-17
	n = 426
Well prepared	84%
Sufficiently prepared	15%
Not sufficiently prepared	0%
Not at all prepared	0%

	2016-17
Survey Response Choices	n = 426
Well prepared	83%
Sufficiently prepared	17%
Not sufficiently prepared	0%
Not at all prepared	0%



Survey Response Choices	2016-17
	n = 426
Well prepared	88%
<ul> <li>Sufficiently prepared</li> </ul>	12%
Not sufficiently prepared	0%
Not at all prepared	0%

Survey Response Choices	2016-17
	n = 426
Well prepared	88%
<ul> <li>Sufficiently prepared</li> </ul>	12%
Not sufficiently prepared	0%
Not at all prepared	0%

Survey Response Choices	2016-17
	n = 378
Well prepared	65%
Sufficiently prepared	33%
Not sufficiently prepared	2%
Not at all prepared	0%

	2016-17
Survey Response Choices	n = 378
Well prepared	63%
Sufficiently prepared	34%
Not sufficiently prepared	3%
Not at all prepared	0%

Q20. To what extent were you prepared to provide appropriate ways for students with
disabilities to demonstrate their learning?

Q21. To what extent were you prepared to understand and adhere to the federal and state laws that govern special education services?

Q22. To what extent were you prepared to make appropriate decisions (e.g., when and how to make accommodations and/or modifications to instruction, assessment, materials, delivery, and classroom procedures) to meet the learning needs of students who have an Individualized Education Program (IEP)?

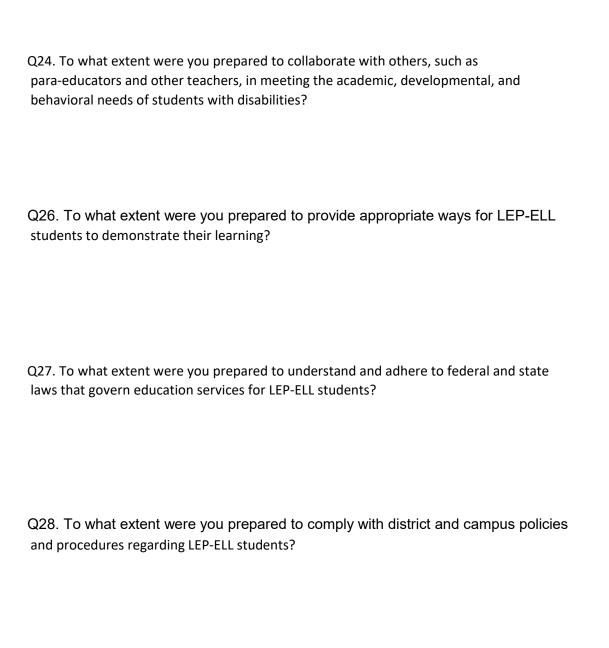
Q23. To what extent were you prepared to develop and/or implement formal assessments and informal assessments that track students' progress toward IEP goals and objectives?

Survey Response Choices	2016-17
	n = 378
Well prepared	66%
Sufficiently prepared	30%
Not sufficiently prepared	3%
Not at all prepared	1%

Survey Response Choices	2016-17
	n = 378
Well prepared	68%
Sufficiently prepared	29%
Not sufficiently prepared	3%
Not at all prepared	0%

	2016-17
Survey Response Choices	n = 378
Well prepared	66%
Sufficiently prepared	31%
Not sufficiently prepared	2%
Not at all prepared	1%

	2016-17
Survey Response Choices	n = 378
Well prepared	63%
Sufficiently prepared	33%
Not sufficiently prepared	4%
Not at all prepared	0%

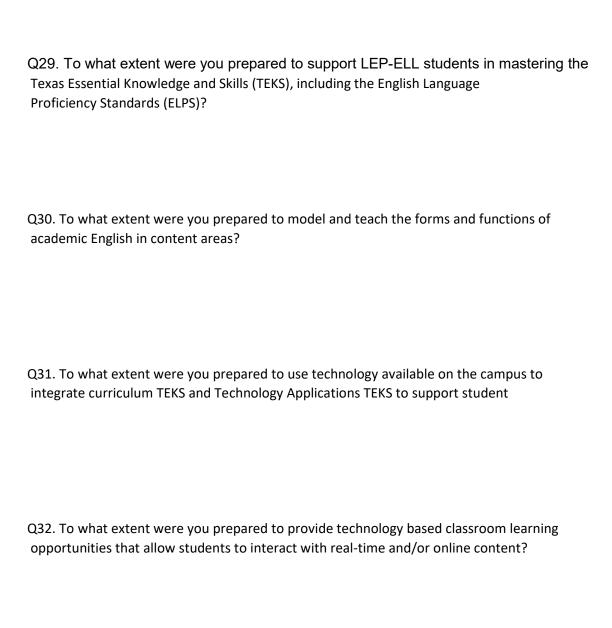


Survey Response Choices	2016-17
	n = 378
Well prepared	74%
<ul> <li>Sufficiently prepared</li> </ul>	23%
Not sufficiently prepared	2%
Not at all prepared	0%
·	

Survey Response Choices	2016-17
	n = 332
Well prepared	73%
Sufficiently prepared	24%
Not sufficiently prepared	2%
Not at all prepared	0%

	2016-17
Survey Response Choices	n = 332
Well prepared	73%
Sufficiently prepared	24%
Not sufficiently prepared	3%
Not at all prepared	0%

	2016-17
Survey Response Choices	n = 332
Well prepared	73%
Sufficiently prepared	25%
Not sufficiently prepared	2%
Not at all prepared	0%

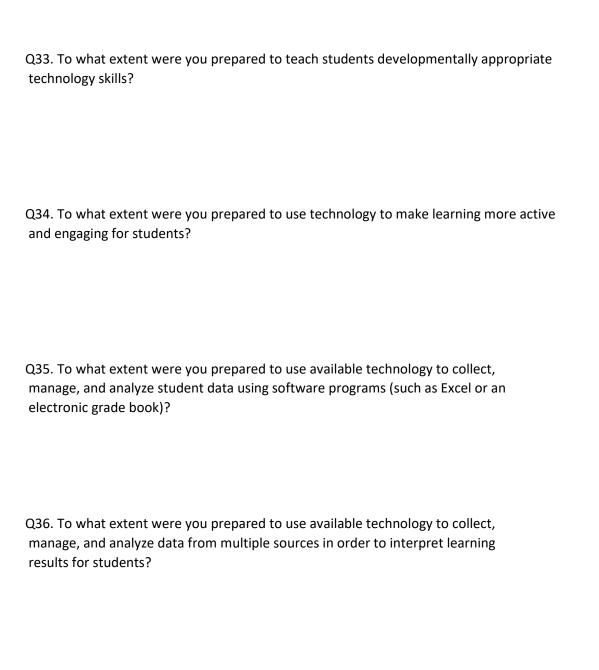


Survey Response Choices	2016-17
	n = 332
Well prepared	76%
Sufficiently prepared	22%
Not sufficiently prepared	2%
Not at all prepared	0%

Survey Response Choices	2016-17
	n = 332
Well prepared	75%
Sufficiently prepared	23%
Not sufficiently prepared	2%
Not at all prepared	0%

	2016-17
Survey Response Choices	n = 426
Well prepared	83%
Sufficiently prepared	17%
Not sufficiently prepared	0%
Not at all prepared	0%

	2016-17
Survey Response Choices	n = 426
Well prepared	80%
Sufficiently prepared	19%
Not sufficiently prepared	1%
Not at all prepared	0%



Survey Response Choices	2016-17
	n = 426
Well prepared	77%
Sufficiently prepared	22%
Not sufficiently prepared	1%
Not at all prepared	0%

2016-17
n = 426
87%
13%
0%
0%

Survey Response Choices	2016-17
	n = 426
Well prepared	66%
<ul> <li>Sufficiently prepared</li> </ul>	28%
Not sufficiently prepared	5%
Not at all prepared	0%

	2016-17
Survey Response Choices	n = 426
Well prepared	65%
Sufficiently prepared	31%
Not sufficiently prepared	4%
Not at all prepared	0%

Q37. To what extent were you prepared to use available technology to document student learning to determine when an intervention is necessary and appropriate?

Q38. To what extent were you prepared to use available technology to collect and manage formative assessment data to guide instruction?

Survey Response Choices	2016-17
	n = 426
Well prepared	68%
Sufficiently prepared	29%
Not sufficiently prepared	3%
Not at all prepared	0%

Survey Response Choices	2016-17
	n = 426
Well prepared	71%
Sufficiently prepared	27%
Not sufficiently prepared	2%
Not at all prepared	0%