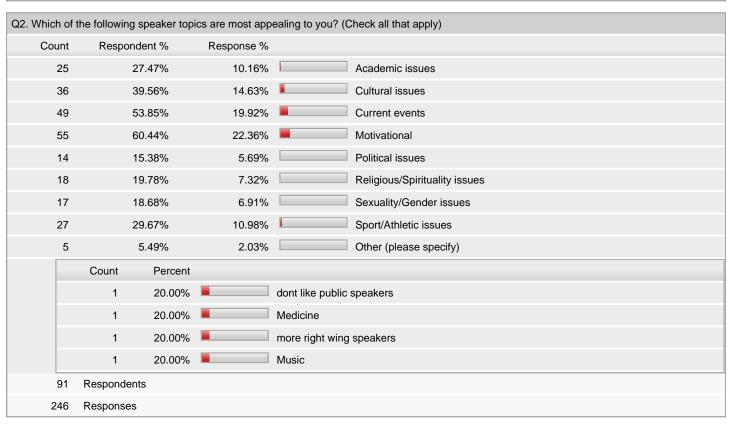
Sammypalooza Description:

Date Created: 4/5/2017 1:30:26 PM

Date Range: 4/11/2017 10:00:00 AM - 4/28/2017 12:00:00 PM

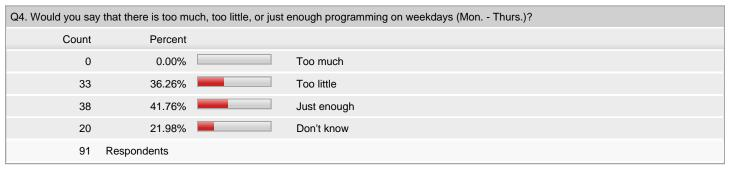
Total Respondents: 91

O1 Student A	activities\Mhich of the follow	ving activities ar	o vou most likely	v to attend? (Chack all that apply)
Q1. Student A	cuvilles which of the follow	wing activities at	e you most likely	y to attend? (Check all that apply)
Count	Respondent %	Response %		
90	98.90%	25.42%		Concerts
66	72.53%	18.64%		Entertainment (e.g., comedians, hypnotists, performers)
52	57.14%	14.69%		Festivals (showcases, organizational fairs)
54	59.34%	15.25%		Late Night Events (e.g., dance parties, inflatables, karaoke, laser tag, etc.)
43	47.25%	12.15%		Movies/Films
22	24.18%	6.21%		Performing Arts (e.g., dance, music, poetry, theatre)
13	14.29%	3.67%		Speakers
13	14.29%	3.67%		Visual Art (e.g., art shows, artists lectures, activist art)
1	1.10%	0.28%		Other (please specify)
	Count Percent			
	1 100.00%		Drag Show	
91	Respondents			
354	Responses			



Q3. Which of th	Q3. Which of the following concert music genres are most appealing to you? (Check all that apply)					
Count	Respondent %	Response %				
4	4.40%	1.53%	Americana/Folk			
47	51.65%	18.01%	Country			
15	16.48%	5.75%	Electronic/Dance			
70	76.92%	26.82%	Hip Hop/Rap			
68	74.73%	26.05%	Pop/ R&B			

26	28	.57%	9.96%	Rock
18	19	.78%	6.90%	Singer/Songwriter
7	7	.69%	2.68%	World/Cultural
6	6	.59%	2.30%	Other (please specify)
	Count	Percent		
	1	16.67%		Baroque
	1	16.67%		Blues
	1	16.67%		First Nations music
	1	16.67%		Spanish
	1	16.67%		spanish bachata
	1	16.67%		texas country
91	Respondents	3		
261	Responses			



Q5. Would you say	Q5. Would you say that there is too much, too little, or just enough programming on weekends (Fri., Sat., Sun.)?					
Count	Percent					
0	0.00%		Too much			
53	58.24%		Too little			
18	19.78%		Just enough			
20	21.98%		Don't know			
91	Respondents					

Q6. Which day(s)	Q6. Which day(s) of the week would you prefer to attend events? (Check up to three)							
Count	Respondent %	Response %						
10	10.99%	4.29%		Monday				
15	16.48%	6.44%		Tuesday				
36	39.56%	15.45%		Wednesday				
47	51.65%	20.17%		Thursday				
71	78.02%	30.47%		Friday				
47	51.65%	20.17%		Saturday				
7	7.69%	3.00%		Sunday				
91	Respondents							
233	Responses							

Q7. What are th	Q7. What are the most common ways you learn about student activities? (Check up to five)					
Count	Respondent %	Response %				
57	73.08%	19.66%	Posters around campus			
0	0.00%	0.00%	The Houstonian Newspaper			

0	0.00%	0.00%	Radio
47	60.26%	16.21%	E-mail
15	19.23%	5.17%	Facebook
29	37.18%	10.00%	Twitter
31	39.74%	10.69%	Instagram
21	26.92%	7.24%	SHSU.EDU website
6	7.69%	2.07%	Staff/Faculty member
45	57.69%	15.52%	Word of mouth
27	34.62%	9.31%	Yard signs/ boards outside around campus
7	8.97%	2.41%	SHSU online events calendar
0	0.00%	0.00%	Other (please specify)
	Count Percent		
5	6.41%	1.72%	I never seem to hear about student activities
78	Respondents		
290	Responses		

Q8. How do y	Q8. How do you prefer to learn about student activities? (Check up to five)					
Count	Respondent %	Response %				
46	58.97%	16.49%		Posters around campus		
1	1.28%	0.36%		The Houstonian Newspaper		
1	1.28%	0.36%		Radio		
54	69.23%	19.35%		E-mail		
19	24.36%	6.81%		Facebook		
28	35.90%	10.04%		Twitter		
26	33.33%	9.32%		Instagram		
23	29.49%	8.24%		SHSU.EDU website		
6	7.69%	2.15%		Staff/Faculty member		
28	35.90%	10.04%		Word of mouth		
34	43.59%	12.19%		Yard signs/ boards outside around campus		
12	15.38%	4.30%		SHSU online events calendar		
0	0.00%	0.00%		Other (please specify)		
	Count Percent					
1	1.28%	0.36%		I never seem to hear about student activities		
78	Respondents					
279	Responses					

Q9. Plea	lease list suggestions for better promoting student activities:				
Co	unt	Percent			
	20	100.00%			
		Count	Percent		
		1	5.00%		-be able to schedule the events when nothing overlaps -being able to attract people by the content of the activity
		1	5.00%		do what you do
		1	5.00%		Email exclusively for events for that month
		1	5.00%		Every event is promoted well in my opinion I go to the ones that look good.

1	5.00%	Everything is ok
1	5.00%	Hand out flyers
1	5.00%	Handing out flyers
1	5.00%	Having a tent/table outside during the week.
1	5.00%	I hear about events just fine.
1	5.00%	Instagram live or anything live
1	5.00%	maybe get professors to tell us about things? they see us the most when we are on campus to that would be a way for more students to hear about events
1	5.00%	more emails
1	5.00%	More flyers
1	5.00%	n/a
1	5.00%	N/A
1	5.00%	None
1	5.00%	Perhaps have people handing out flyers, I usually don't hear about events until after the fact, or I forget that they are taking place.
1	5.00%	Promoting on the yard
1	5.00%	Sending out flyers directly to student emails
1	5.00%	Social media
20 Respondents		

Q10. What, if a	Q10. What, if anything, prevents you from participating in student activities? (Check all that apply)						
Count	Respondent %	Response %					
22	28.21%	8.12%	No interest				
48	61.54%	17.71%	No time/too busy				
11	14.10%	4.06%	Family obligations				
23	29.49%	8.49%	Work				
41	52.56%	15.13%	Times/days of activities are not convenient				
4	5.13%	1.48%	Inconvenience of commuting and returning to campus				
34	43.59%	12.55%	Interferes with academic obligations (e.g., studying, group work, etc.)				
15	19.23%	5.54%	Interferes with social commitments (e.g., going out, socializing with friends, etc.)				
2	2.56%	0.74%	Spiritual/religious principles prevent participation				
2	2.56%	0.74%	Commitments to off-campus activities				
0	0.00%	0.00%	Varsity Athletics				
6	7.69%	2.21%	Unsure of how to get involved				
0	0.00%	0.00%	Unable to bring children/spouse				
18	23.08%	6.64%	I don't like to participate alone				
12	15.38%	4.43%	I am too shy				
7	8.97%	2.58%	I do not feel accepted/events are unwelcoming				
4	5.13%	1.48%	There isn't anything I like to participate in				
19	24.36%	7.01%	Class				
1	1.28%	0.37%	Other (please specify)				
	Count Percent						
	1 100.00%		Powerlifting Club Practice				
2	2.56%	0.74%	Nothing prevents me from participating in activities that interest me				
78	Respondents						

271 Responses

Q11. Please indicate your level of agreement with the following: - As a result of participating in student activities, I feel a stronger sense of belonging at Sam Houston State University.

	•	
Count	Percent	
27	40.91%	Strongly agree
24	36.36%	Moderately agree
7	10.61%	Moderately disagree
3	4.55%	Strongly disagree
5	7.58%	No basis to judge
66	Respondents	

Q12. Please indicate your level of agreement with the following: - As a result of participating in student activities, I have developed an increased sense of connectedness to Sam Houston State University.

Count	Percent	
27	40.91%	Strongly agree
28	42.42%	Moderately agree
7	10.61%	Moderately disagree
1	1.52%	Strongly disagree
3	4.55%	No basis to judge
66	Respondents	

Q13. Please indicate your level of agreement with the following: - As a result of participating in student activities, I have had increased exposure to diverse populations and experiences.

Count	Percent	
33	50.00%	Strongly agree
24	36.36%	Moderately agree
4	6.06%	Moderately disagree
1	1.52%	Strongly disagree
4	6.06%	No basis to judge
66	Respondents	

Q14. Please indica	te your level of agreeme	nt with the following:	- Involvement in student activities contributes to a student's success at SHSU.
Count	Percent		
23	34.85%	Str	ongly agree
32	48.48%	Mo	derately agree
5	7.58%	Mo	derately disagree
1	1.52%	Str	ongly disagree
5	7.58%	No	basis to judge
66	Respondents		

Q15. Please indica	te your level of agree	ement with the follow	ving: - Overall, student activities programs are effectively promoted.
Count	Percent		
18	27.27%		Strongly agree
34	51.52%		Moderately agree
8	12.12%		Moderately disagree
4	6.06%		Strongly disagree
2	3.03%		No basis to judge
66	Respondents		

Count	Percent		
27	100.00%		
	Count	Percent	
	1	3.70%	All paws in
	1	3.70%	ASL presentation
	1	3.70%	Comedy showcase is the best because everyone different race gender sexuality can all come together under one roof and just laugh
	1	3.70%	Everyone is friendly.
	1	3.70%	Firefest
	1	3.70%	haven't attended a meaningful one
	2	7.41%	I don't know
	1	3.70%	I haven't attended many. And all I have attended was Sammy Palooza and Comedy Showcase
	1	3.70%	I really enjoyed the concert, and the election event.
	1	3.70%	I'm not sure if this was put on by SHSU, but it was an event where an ex racist/Nazi came talk about his experiences
	1	3.70%	ldk
	1	3.70%	if you really knew me
	1	3.70%	Kat Comedy Showcase
	1	3.70%	Money Management
	1	3.70%	Musical orchestra concert with a friend of mine who was performing.
	1	3.70%	Sammy palooza
	2	7.41%	Sammypalooza
	1	3.70%	SammyPalooza
	1	3.70%	Sammypalooza & battle of the piney woods!!!!!
	1	3.70%	Sammypalooza 2015. Josh Turner was amazing and I will never forget it.
	1	3.70%	sammypalooza is always a fun time, especially with the eli young band this year. music is big part of my life so having it on campus is awesome
	1	3.70%	Sex in the Dark
	1	3.70%	the carnival
	1	3.70%	the concerts because i could be around all my friends and as a college student, i dont ha the money to spend tickets.
	1	3.70%	The most meaningful student program I have attended was the one school one book seminar this past semester

Q17. Please desc	Q17. Please describe what you consider the most meaningful cultural campus program you've attended during your time at SHSU:				
Count	Percent				

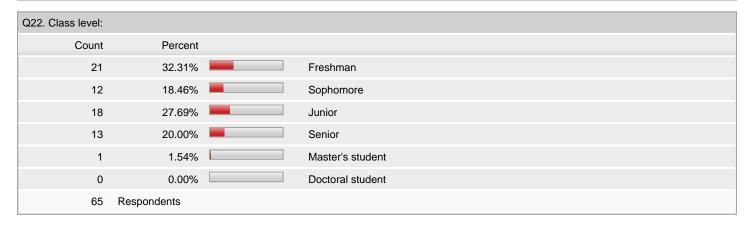
Cou	nt Perce	nt	
	1 4.55	%	
	1 4.55	%	battle of the piney woods!!!!!
	1 4.55	%	Comedy showcase is the best because everyone different race gender sexuality can a come together under one roof and just laugh
	1 4.55	%	Gamma Sigma Kappa fair
	1 4.55	%	haven't
	1 4.55	%	i attended a lecture on eating disorders and it was very enlightening to see just how widespread that issue is and how it can really affect anyone
	1 4.55	%	I don't know
	1 4.55	%	I've never attended any.
	1 4.55	%	ldk
	1 4.55	%	if you really knew me
	1 4.55	%	Movie night
	1 4.55	%	N/a
	2 9.09	%	N/A
	1 4.55	%	na
	1 4.55	%	None
	1 4.55	%	Sammypalooza
	1 4.55	%	Sammypalooza Concert
	1 4.55	%	the most meaning full cultural campus program I have attended has to be the music na programs
	1 4.55	%	The organizations at SHSU have been great.
	1 4.55	%	To be honest, I don't really know because the cultural event I wanted to go to, I never hit was even taking place, and I wish more was done in November for Native Americans
	1 4.55	%	When diversity council used to have different culture's food on the yard

_	_			
Count	Percent			
6	9.09%		Yes (plea	ase explain)
	Count	Percent		
	1	16.67%	•	Better performers at sammypoolza. Better giveaways at sporting events
	1	16.67%		-better performers for sammy palooza and better times
	1	16.67%	•	I feel like a vast majority of the events hosted are left leaning in nature and some speakers should be brought in that are more right leaning because I do not feel that I am fully represented on campus which representation is apparently a big deal to a lot of people. Als put in an EDM DJ next year for sammypalooza, that wouldbe dope.
	1	16.67%	•	I really wish more was done during Native American history month, because as an indigenous individual, I feel alone at Sam because I can't exactly connect to others, and have had people make fun of my traditional clothes, etc. Basically I just wish there was mot to showcase Indigenous people.
	1	16.67%	•	Magicians and mentalist
	1	16.67%	•	There is too little advertisements for the student activities.
60	90.91%		No No	
66	Respondents			

Q19. Which best d	escribes your gende	er identity?	
Count	Percent		
19	29.23%		Male
44	67.69%		Female
0	0.00%		Other
2	3.08%		I prefer not to respond
65	Respondents		

Q20. Which best d	escribes your sexual identity?	
Count	Percent	
2	3.08%	Bisexual
1	1.54%	Gay
53	81.54%	Heterosexual
0	0.00%	Intersexed
1	1.54%	Lesbian
1	1.54%	Questioning
1	1.54%	Other
6	9.23%	I prefer not to respond
65	Respondents	

Q21. Which best de	221. Which best describes your race/ethnicity?				
Count	Percent				
0	0.00%		Alaskan Native		
1	1.54%		American Indian		
1	1.54%		Asian		
16	24.62%		Black or African American		
0	0.00%		Hawaiian or Pacific Islander		
18	27.69%		Hispanic		
4	6.15%		Multi		
0	0.00%		Other		
22	33.85%		White or Caucasian		
3	4.62%		I prefer not to respond		
65	Respondents				



Q23. Did you trans	Q23. Did you transfer to Sam Houston State University from another college or university?				
Count	Percent				
20	30.77%		Yes		
45	69.23%		No		
65	Respondents				

Q24. Which best describes where you are living now while attending college at SHSU?			
Count	Percent		
33	50.77%		Residence hall or other campus housing (not fraternity/sorority housing)
15	23.08%		Residence (house, apartment, etc.) within walking distance of the institution
14	21.54%		Residence (house, apartment, etc.) within driving distance of the institution
0	0.00%		Fraternity housing
0	0.00%		Sorority housing
3	4.62%		None of the above
65	Respondents		