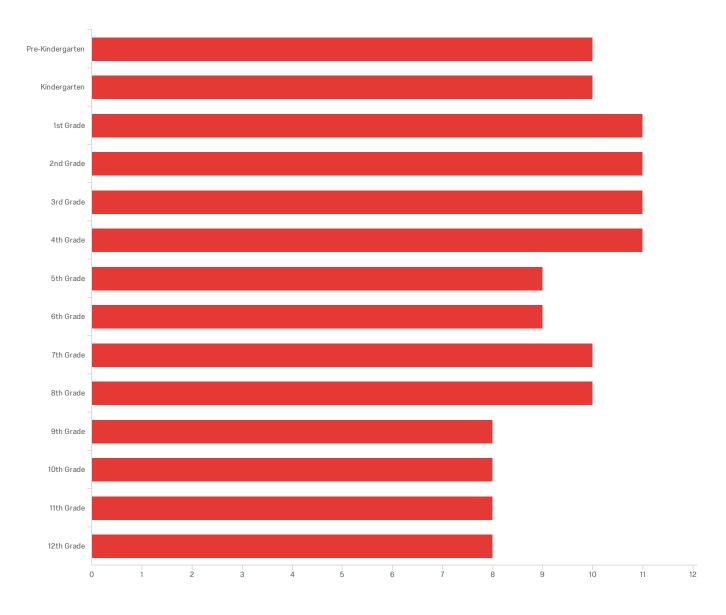
Default Report

SHSU Recent Graduate and School District Employed Survey April 26, 2019 10:33 AM MDT

Q3 - What grades are taught at your school campus?

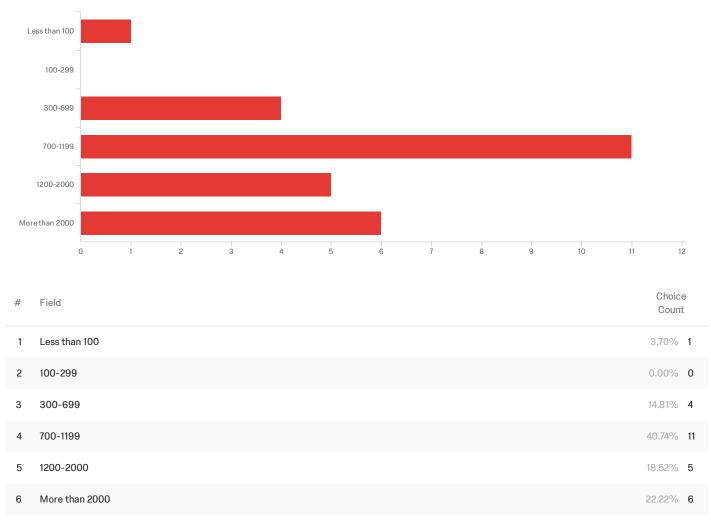


#	Field	Choic Cour	
1	Pre-Kindergarten	7.46%	10
2	Kindergarten	7.46%	10
3	1st Grade	8.21%	11
4	2nd Grade	8.21%	11
5	3rd Grade	8.21%	11

#	Field		Choice Count	
6	4th Grade	8.21%	11	
7	5th Grade	6.72%	9	
8	6th Grade	6.72%	9	
9	7th Grade	7.46%	10	
10	8th Grade	7.46%	10	
11	9th Grade	5.97%	8	
12	10th Grade	5.97%	8	
13	11th Grade	5.97%	8	
14	12th Grade	5.97%	8	

134

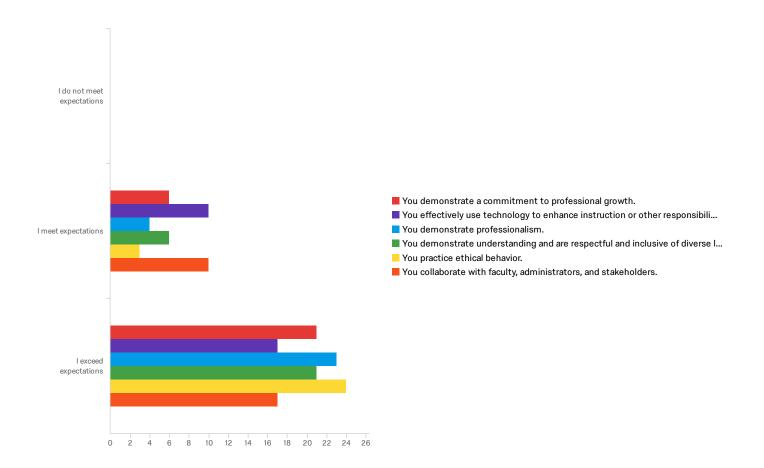
Q10 - Approximately how many students attend your school campus?



27

Showing rows 1 - 7 of 7

Q11 - Using the Likert scale, please indicate the extent to which:

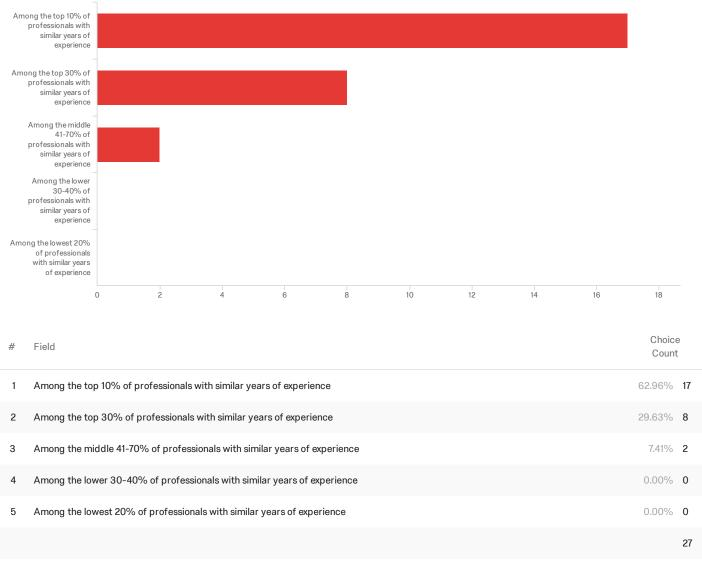


#	Field	I do not meet expectations	I meet expectations	I exceed expectations	Total
1	You demonstrate a commitment to professional growth.	0.00% 0	22.22% 6	77.78% 21	27
2	You effectively use technology to enhance instruction or other responsibilities.	0.00% 0	37.04% 10	62.96% 17	27
3	You demonstrate professionalism.	0.00% 0	14.81% 4	85.19% 23	27
4	You demonstrate understanding and are respectful and inclusive of diverse learners.	0.00% 0	22.22% 6	77.78% 21	27
5	You practice ethical behavior.	0.00% 0	11.11% 3	88.89% 24	27
6	You collaborate with faculty, administrators, and stakeholders.	0.00% 0	37.04% 10	62.96% 17	27

Showing rows 1 - 6 of 6

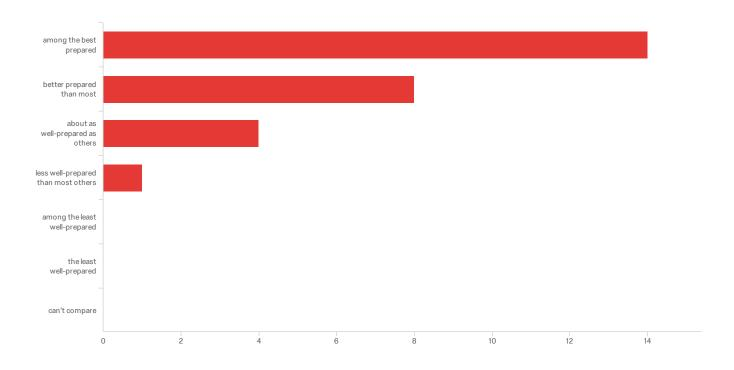
Q12 - Rate the quality of your job performance with respect to impact on student

learning.



Showing rows 1 - 6 of 6

Q13 - Compared to professionals prepared at other institutions, you are:

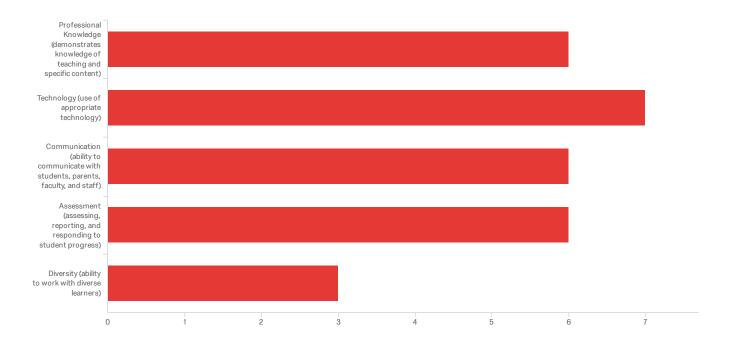


#	Field	Choice Count
1	among the best prepared	51.85% 14
2	better prepared than most	29.63% 8
3	about as well-prepared as others	14.81% 4
4	less well-prepared than most others	3.70% 1
5	among the least well-prepared	0.00% 0
6	the least well-prepared	0.00% 0
7	can't compare	0.00% 0
		27

Showing rows 1 - 8 of 8

Q14 - Please indicate any areas where you needed additional instruction in the following

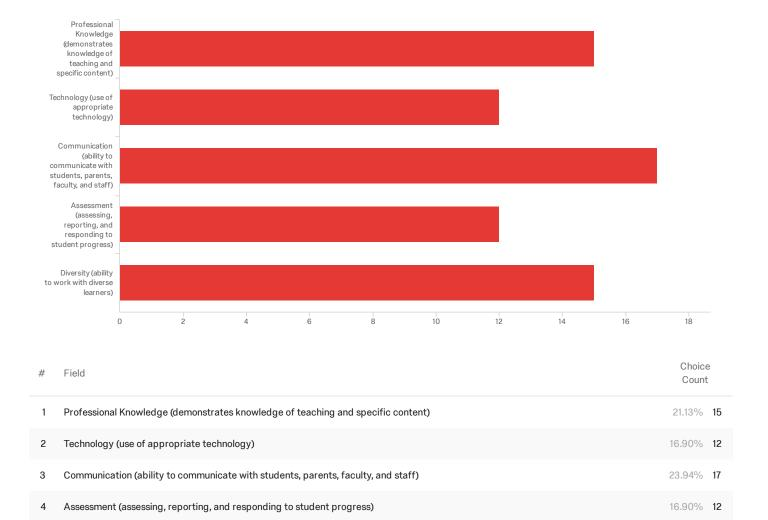
five areas:



#	Field	Choice Count	
1	Professional Knowledge (demonstrates knowledge of teaching and specific content)	21.43%	6
2	Technology (use of appropriate technology)	25.00%	7
3	Communication (ability to communicate with students, parents, faculty, and staff)	21.43%	6
4	Assessment (assessing, reporting, and responding to student progress)	21.43%	6
5	Diversity (ability to work with diverse learners)	10.71%	3
			28

Showing rows 1 - 6 of 6

Q15 - Please indicate strengths you have identified in yourself in the following five areas:



Showing rows 1 - 6 of 6

21.13% 15

71

Diversity (ability to work with diverse learners)

End of Report