## Workers' Migration and Remittances in Bangladesh

Khawaja A. Mamun\* and Hiranya K Nath†

This version: March 2010

**Abstract:** Bangladesh has sent more than 6.7 million workers to over 140 countries during a period of more than three decades since the mid-1970s. Most of these workers temporarily migrate to work in Middle East and Southeast Asia. This mass movement of temporary migrant workers has, to some extent, eased unemployment pressures on the over-burdened labor market in this highly populated country. More importantly, the remittance transfers received from these migrant workers have reached a phenomenal level of over 10 billion US dollar in 2009, approximately 12 percent of GDP in Bangladesh. This paper analyzes the trends and various other aspects of workers' migration and remittances in Bangladesh. It further discusses the micro and macroeconomic impacts of remittances. While most remittance transfers have been used by migrant-sending households for consumption, there is evidence to show that these transfers have helped reduce poverty in Bangladesh. The analysis presented in this paper further indicates that these remittances may have significant effects on other macroeconomic variables as well.

Key words: Bangladesh; international migration; migrant workers; remittances

JEL classifications: F22, F4

<sup>\*</sup> Department of Economics and Finance, John F. Welch College of Business, Sacred Heart University, Fairfield, CT, USA; e-mail: mamunk@sacredheart.edu

<sup>†</sup> Department of Economics and International Business, Sam Houston State University, Huntsville, TX 77341-2118, USA; phone: 936-294-4760; fax: 936-294-3488; e-mail: eco hkn@shsu.edu. Corresponding author.

#### 1. Introduction

A labor-abundant country, Bangladesh has sent over an estimated 6.7 million migrant workers to more that 140 countries across the globe over a period of more than three decades since the mid1970s. The countries of Middle East and Northern Africa have been the major destinations for these migrant workers. In the recent past, there have been large flows of Bangladeshi migrant workers to Southeast Asia - particularly to Malaysia and Singapore – as well. The natural resource based economic prosperity of the first group of destination countries since the 1970s has created a large demand mainly for unskilled and semi-skilled workers to work in different sectors of those economies. Similarly, the economic boom of the Southeast Asian countries in the late 1980s and the 1990s generated demand for unskilled and semi-skilled workers. Bangladesh with a large population and limited economic opportunities has decidedly taken advantage of economic growth and prosperity in those countries.

These flows of migrants leaving the country have not only fulfilled the mandate of the government policy to encourage out-migration as a means of easing unemployment pressure on Bangladesh' ever exploding labor market but also the remittances received from the migrant workers have had significant impact on the economy. With more than 10 billion U.S. dollar (USD) in remittances during 2009 alone, Bangladesh has been among the major remittance-receiving countries in the world and she has maintained this status for last several years.<sup>2</sup> This amount is about 12 percent of GDP and more than half of total export earnings. It may be noted that if the money remitted through informal channels are taken into account, the magnitude will

-

<sup>&</sup>lt;sup>1</sup> This number almost exclusively includes temporary workers who have officially migrated for employment overseas, and does not include most Bangladeshis who have permanently emigrated to Europe and North America and/or those who illegally migrated to other countries, mainly to India. If those groups are included, the number of Bangladeshi migrants will be several times larger.

<sup>&</sup>lt;sup>2</sup> According to the data obtained from the Bureau of Manpower, Employment and Training (BMET), the total remittances received in 2009 amount to USD 10.72 billion while, according to Bangladesh Bank, the total remittance transfers amount to USD 9.69 billion during the fiscal year 2008-09 and USD 6.49 billion through the month of January during the fiscal year 2009-10.

be much larger.<sup>3</sup> Furthermore, not surprisingly, the countries of Middle East have been the major sources of these remittance transfers. As noted by an official associated with labor migration, "remittances have been causing a silent economic revolution in Bangladesh." However, the broader impacts of remittances in the economy have not been fully assessed. There have been only a few studies that use micro-level survey data to examine the economic effects of remittances in Bangladesh. To the best of our knowledge, there is hardly any work that systematically investigate the overall macro-economic impact of remittances in Bangladesh.<sup>5</sup> However, studies for other countries have shown that these remittance flows could have significant macroeconomic consequences.<sup>6</sup>

This paper is intended to examine the dual phenomena of workers' migration and remittances in Bangladesh. Over the years, under the government patronage, the international migration of workers has taken some pressure off from the domestic labor market and has purportedly enhanced the economic well-being of the families left behind by the migrants. However, given the size of the remittance inflows - primarily from these migrant workers - relative to the total income generated in the domestic economy, there could be significant impacts of these inflows on the overall economy. Intuitively, there are several ways in which these inflows may have macroeconomic impact in a poor country like Bangladesh. For example, if a significant part of the remittances is used for saving and investment, it could lead to higher growth of the economy in the long-run. If the remittance-receiving families spend a significant amount of these transfers on education and health – two important elements of human capital - this may also contribute to

\_

<sup>&</sup>lt;sup>3</sup> Bahar *et al* (2006) cite an IMF report to claim that over 59 percent of total remittance transfers between 1981 and 2000 came through informal channels. In contrast, World Bank (2006) reports this share to be a 54 percent.

<sup>&</sup>lt;sup>4</sup> As quoted by de Bruyn and Kuddus (2005), pp.42.

<sup>&</sup>lt;sup>5</sup> In a recent paper, Vargas-Silva *et al* (2009) includes Bangladesh in a panel study of 26 countries from Asia to investigate the macroeconomic effects of remittances on economic growth and poverty reduction.

<sup>&</sup>lt;sup>6</sup> For a survey of the literature, see Ruiz and Vargas-Silva (2009).

long-run growth of the economy. Furthermore, by alleviating foreign exchange constraint, remittances may facilitate imports of capital goods and other important raw materials that are used in the production processes. Even in the short-run, remittances may contribute to the growth of output in the economy by augmenting aggregate demand if the remittance-receiving households spend most of these transfers on consumption.

The rest of the paper is organized as follows. In section 2, we discuss various trends of international migration of workers from Bangladesh. Different aspects of remittance transfers over last three decades are discussed in section 3. Section 4 discusses the impacts of remittances in Bangladesh. The discussion is divided into two subsection. In the first subsection, we report and discuss the findings of the previous micro-level studies. In the second subsection, we present the preliminary results from a vector autoregressive (VAR) macro model to shed lights on the macroeconomic impacts of remittances in Bangladesh. The next section includes our concluding remarks and a brief outline of future research.

#### 2. International Migration from Bangladesh

There are two major patterns in international migration from Bangladesh: one to the industrialized west that includes the United Kingdom and the United States, and the other to Middle East and Southeast Asia. The migration to the industrialized countries is perceived to be long term or permanent in nature while migration to Middle East and Southeast Asia is usually for short term. The Bangladeshi immigrants living in the industrialized countries of Europe and North America can be divided into two distinct groups: a group of well-educated, high or middle income people of Bangladeshi origin, and the other belonging to the low income or unemployed segments of the population. The origins of migration to these countries can be traced back to the

British colonial period. Most of these early migrants were employed as low-skilled workers and there has been hardly any upward economic mobility. However, a very small number of Bangladeshis during the colonial period moved to the U.K. to pursue higher studies. In recent years, larger number of students and professionals migrated to the U.K. and the U.S. and chose to live there permanently. The government does not have any systematic record of the extent and composition of this long-term migration. However, according to an unofficial estimate, over a million Bangladeshi immigrants live in the industrialized countries of the west. (Siddiqui, 2004).

International migration to the countries of Middle East, North Africa, and Southeast Asia took place mainly after the independence of Bangladesh in 1971. The rise in oil prices in the 1970s increased the demand for low-skilled workers to work in the infrastructure development projects in the Middle Eastern countries. Later, there were similar demands from the newly industrialized countries of the Southeast Asia. Migration to these regions has been characterized by short-term employment with specific job contracts and migrants returning home after completion of the contract period.

The Bureau of Manpower, Employment and Training (BMET) maintains a database on the short term labor migrants who officially go overseas for employment. According to the official statistics, between 1976 and 2009, the total number of Bangladeshis working abroad as short-term migrants stands at about 6.7 million. Figure 1 presents the total number of migrant workers for each year between 1976 and 2009. The major destination countries for these short-term migrant workers include Saudi Arabia (KSA), the United Arab Emirates (UAE), Malaysia, Kuwait, Oman, Singapore, Bahrain, Qatar, and Libya (see Figure 2). Saudi Arabia alone hosts about 40 percent of the total short-term migrant workers from Bangladesh.

## [Insert Figure 1 & 2]

As it is clear from Figure 1 and Table 1, there have been year-to-year variations in total and country-wise composition of international migration from Bangladesh. For example, there was a drop in migration to Middle East during the gulf war in the early 1990s. After the war was over, there was a greater demand for migrant workers to work in the post-war reconstruction efforts. Similarly, there was a decrease in demand for Bangladeshi workers in the Southeast Asian countries immediately after the financial crisis of 1997. As recently as 2006 through 2008, there was a substantial increase in demand for migrant workers in the UAE, presumably triggered by the economic boom caused mainly by manifold increases in oil revenue. During 2007, the demand for Bangladeshi workers increased significantly in Malayasia as well. The significant drop in the number of Bangladeshi workers in 2009 is the direct fallout of the economic slowdown caused by the recent global financial crisis. Despite the tremendous growth in overseas employment of Bangladeshi migrant workers, the last few years have also witnessed increased competition from new migrant labor sending countries like Nepal, Cambodia, and Viet Nam. (Siddiqui, 2005).

## [Insert Table 1]

In terms of skill composition of the short-term migrant workers from Bangladesh, professional workers like doctors, engineers, teachers, and nurses constituted less than 5 percent in 2004 and this ratio has drastically dropped to almost 0 in 2008. Skilled workers such as manufacturing or garment workers, drivers, computer operators, and electricians accounted for about 32 percent, and semi-skilled workers like tailors and masons accounted for another 16 percent of the total migrants in 2008. Unskilled workers accounted for the rest (about 52 percent). Most of the short-term migrants are male and the female migrant workers accounted for

less than 2 percent in 2008. This ratio was about 5 percent during 2005-06.<sup>7</sup> There are government restrictions on migration of female workers. Further, according to a survey conducted by Sharma and Zaman (2009), the average duration of employment for the migrant workers is 6 years. They also find that migration increases with age and the level of education, and then declines beyond a threshold (44 years of age and 9 years of education). In addition, families with land holdings are more likely to migrate than do landless families. This is not unrealistic as there is high upfront cost associated with migration.<sup>8</sup>

Previous studies indicate that most international migration from Bangladesh originates from the districts of Sylhet, Chittagong, Noakhali, Comilla, and Dhaka (Murshid *et al* 2002). While it has its origin in history, it has some important implications for current immigration. For instance, there are some interesting links between destinations and origins. For example, the Bangladeshi migrants in the Tower Hamlets in the U.K. mostly came from Sylhet. Similarly, migration to Rome mostly originates in Faridpur district. This points to the strong network effects among the immigrants. These places also serve as the first stepping stone for international migration and therefore receive a lot of internal migrants who hope to eventually go abroad. In recent years, the recruiters of temporary migrant workers, who bear the burden of guaranteeing a smooth supply of adequately skilled and reliable workers, choose to minimize information asymmetries and moral hazard by recruiting within narrow social or community networks where information flows are better and labor contracts are easier to monitor and enforce (Sharma and Zaman, 2009).

<sup>&</sup>lt;sup>7</sup> See Siddiqui, 2009.

<sup>&</sup>lt;sup>8</sup> As de Bruyn and Kuddus (2005) note, the initial costs that include airfare, passport, visa, insurance, medical checkup, clothes, payment to recruitment agencies etc. may add up to USD 2,000 or more.

<sup>&</sup>lt;sup>9</sup> Siddiqui (2009) lists Brahmanbaria, Chittagong, Comilla, Dhaka, and Tangail as the highest migration prone districts with 5.67, 9.06, 11.48, 6.48, and 6.13 percent of the migrant workers respectively coming from these districts.

It is important to note that the government plays an important role in the out-migration of Bangladeshi workers. The Emigration Ordinance of 1982 is the key regulatory instrument used by the government with respect to migration. However, several statutory regulatory orders and framed rules introduced subsequently have played complementary or supplementary roles to this instrument. Five government ministries are involved in international labor migration: (i) the Ministry of Expatriates' Welfare and Overseas Employment that was created in 2001; (ii) the Ministry of Home Affairs; (iii) the Ministry of Foreign Affairs; (iv) the Ministry of Finance; and (v) the Ministry of Civil Aviation and Tourism (Siddiqui, 2005). The first of these five ministries is primarily responsible for the migration sector and it pursues the twin goals of creating employment opportunities overseas and addressing problems experienced by expatriates to ensure their well being. Under this ministry, the Bureau of Manpower, Employment and Training (BMET) is the executing agency, responsible for a wide variety of functions ranging from control and regulation of migrant worker recruiting agents to organizing pre-departure briefing sessions for the migrant workers and resolving legal disputes. 10 The Bangladesh missions abroad also play an important role in labor migration by performing the following tasks: (i) exploration of potential labor market; (ii) attestation of recruitment documents; (iii) consular services to Bangladeshi workers; and (iv) ensuring the welfare of migrant workers.

The Bangladesh Overseas Employment Services Limited (BOESL) is the government agency that is involved in direct recruitment of workers for international migration. During 1976-2003, less than 2 percent of the migrant workers were assisted by the government agencies (BMET and BOESL) and about 41 percent received assistance from private recruitment agencies which are licensed by the government, and organized under the national umbrella organization called

\_

<sup>&</sup>lt;sup>10</sup> The government created BMET in 1976, much before the creation of the Ministry of Expatriates' Welfare and Overseas Employment, to ensure maximum benefit from labor migration to the national economy. Since the enactment of the Emigration Ordinance of 1982, it has been responsible for implementing the Ordinance.

Bangladesh Association of International Recruitment Agencies (BAIRA).<sup>11</sup> However, more than 55 percent of migrant workers were recruited through individual initiatives and social networks.<sup>12</sup>

The international migrants from Bangladesh face a number of problems in both home country and host country. For example, the initial cost of international migration could be prohibitively high. There are allegations of exploitation by recruitment agents and foreign employers. There are reports of racial and ethnic discrimination in host countries of Middle East and Southeast Asia. Both home and host countries are lax in formulating appropriate policy to protect the rights of the migrant workers and their families. Most major destination countries have not ratified the 1990 International Convention on the Protection of Rights of All Migrant Workers and Members of their Families.<sup>13</sup>

## 3. Remittance Flows into Bangladesh

## 3.1 Size, Growth, and Origins of Remittances

According to official statistics published by Bangladesh Bank, a total amount of USD 67.67 billion has been remitted to Bangladesh from across the globe between 1975-76 and 2008-09. However, if we add the amount of remittances transferred through informal channels and therefore not captured in the official data, this number will be much higher. As Figure 3 shows, except for a few years in early 1980s and one year around 2000 the remittance flow has been steadily increasing with an acceleration in the growth rate in recent years. The Iran-Iraq War seems to explain the slowdown in the growth of remittances in the early 1980s. Similarly, the Gulf War of the early 1990s may have been the reason for sluggish growth in remittances during

-

<sup>&</sup>lt;sup>11</sup> There are more than 700 officially licensed private recruitment agencies.

<sup>&</sup>lt;sup>12</sup> See Table 3 in Siddiqui (2005).

<sup>&</sup>lt;sup>13</sup> See Bryun and Kuddus (2005) and Siddiqui (2005).

that period. It should be noted that the recent spur in the growth of remittances can partially be ascribed to increased use of formal channels of remitting money from abroad for a variety of reasons. They include increased efficiency and larger network of formal channels that involve both nationalized commercial banks (NCBs) and private commercial banks (PCBs), somewhat stricter enforcement of laws against informal channels like the *hundi* system (which are supposedly used for transfer of funds among terrorist groups) after the terrorist attack of September 11, 2001, and various government programs to encourage remittance transfers.<sup>14</sup>

#### [Insert Figure 3 & 4]

Most remittance flows originate in Middle East. Figure 4 presents total remittance transfers by country of origin between 1998-99 and 2009-10. As the figure shows, Saudi Arabia alone is the source of more than USD 18 billion in remittance transfers to Bangladesh between the fiscal years of 1998-99 and 2009-10. Over the same period, the United States has been the second largest source of remittances with USD 8 billion, followed by the United Arab Emirates with USD 7.1 billion, Kuwait with USD 5.7 billion, and the United Kingdom with 4.8 billion. It is clear from the figure that the largest share of the remittances originate in countries that receive most of the short-term migrant workers.

#### [Insert Table 2]

#### 3.2 Determinants of Remittances to Bangladesh

In general, the literature differentiates between micro and macroeconomic determinants of remittances.<sup>15</sup> Among the microeconomic determinants, altruism towards the family left behind

9

<sup>&</sup>lt;sup>14</sup> For a discussion on the *hundi* system and other informal channels through which remittances are transferred from East and Southeast Asia, see Rahman and Yeoh (2006)

<sup>&</sup>lt;sup>15</sup> For a detailed discussion, see Ruiz and Vargas-Silva (2009)

by the migrants in the home country, investment in home country by "self-interested" migrants, insurance against risks that migrants are exposed to in the host country, and payment back (return) to the family for the investment that it made on the migrant, have been extensively discussed and tested for various remittance receiving communities/countries around the world. At the macro level, movements of foreign exchange rate, differences in interest rates between host and home country, and business cycle fluctuations in host and home country of the migrants have been shown to be important determinants.

There have been only a few studies that explore the determinants of remittance transfers to Bangladesh. These studies seem to focus on macroeconomic determinants. For example, Barua et al (2007) show that income differentials between host and home country and devaluation of home country currency positively and high inflation rate in home country negatively affect workers' remittance decision. Using a simple regression analysis, Hussain and Naeem (2010) find that number of workers finding employment abroad every year, oil price, exchange rate, and GDP growth are the key determinants of changes in the level of remittance inflow into Bangladesh. According to their results, each additional migrant worker increase remittances by USD 816 annually. Furthermore, a one dollar increase in oil price increases annual remittance transfers to Bangladesh (mainly from Middle East) by nearly USD 15 million. They also find that depreciation of exchange rate by one Bangladeshi taka increases annual remittance by USD 18 million and that remittances are higher during periods of low economic growth in Bangladesh. The last result is consistent with the finding of Sayan (2006) who shows that migrants from Bangladesh increase their remittance transfers during times of economic hardship in their home country.

## 4. Economic Impacts of Remittances in Bangladesh

## 4.1 Microeconomic Impacts

It has been a general conclusion of most micro-level studies that the remittance-receiving households use the largest fraction of remittances for consumption. However, purchase of land, construction and repair of houses, and repayment of loans have been some of the other important uses of remittances.

#### [Insert Table 3]

Various survey-based studies indicate that family transfers account for up to 70 percent of the total household income. Some studies (e.g. Afsar et al, 2002) suggest that over time households with overseas labor migrants become increasingly dependent on remittances. Most surveys also indicate that remittances are mainly used for consumption (Siddiqi and Abrar, 2001; Afsar, 2003). Depending on how consumption is defined, as much as 80 to 90 percent of remittances are used for this purpose. Table 3 presents the percentage distribution of remittances spent by the most important expenditure categories. Note that it presents the range of percentage shares of remittances spent on these items as reported by various micro-level studies. Whether all items can be included in consumption is disputable. While it is not surprising that between 1/5<sup>th</sup> and 1/3<sup>rd</sup> is spent on basic items like food and clothing, it is interesting to note that up to 40 percent of remittances are spent on purchase of land. Land is the safest way to invest in Bangladesh. As Siddiqqi and Abrar (2001) argue, arable land provides direct economic return through crop production. Furthermore, in a land-shortage economy like Bangladesh, the value of land appreciates very quickly. Repayment of loans also accounts for a large share of the total use of remittances. These findings are further corroborated by Sharma and Zaman (2009). They find that while the remittance-receiving families spend more on consumption of food and non-food items, the same is not true for health and education expenditure. They also note that their spending on home appliances and land are higher than non-migrant families'. Finally, remittance-receiving families save more and have more outstanding loans (resulting mainly from high upfront cost of migration). However, it also shows their credit-worthiness.

In an interesting study, Mohapatra *et al* (2009) find that the remittance-receiving households in Bangladesh had higher per-capita consumption than others after the devastating floods of 1998. Based on household survey data, this study emphasizes the role of remittance transfers as a consumption smoothing mechanism in the face of natural disaster.

There are instances of some non-resident Bangladeshis (NRB) making individual contributions every year to mosques, orphanages, or madrassas. Also, there are Bangladeshi immigrants mainly in the USA and the UK - who come from the same region/area - organize to pool money and transfer to the respective areas of their origin for charity or community development. The money is given for health care, religious projects such as mosques or educational projects, construction and repair of roads and culverts and the provisions of scholarships to students in the villages where the expatriates come from. However, the total transfer is very small and not well known to formal/government institutions in Bangladesh.

#### 4.2 Macroeconomic Impacts of Remittances

To give a perspective on how important remittances could be for economy-wide impacts, Table 4 presents comparisons of these transfers with GDP, foreign direct investment (FDI), total merchandize export earnings, and official foreign aid in Bangladesh between 2000 and 2008. By 2008, remittances are already more than 11 percent of GDP. The remittances have far exceeded the official foreign aid and FDI into Bangladesh. The flow of remittances as a share of total

export earnings has increased over the years and was about 65 percent in 2008. These comparisons signify the importance of remittances for the overall economy in Bangladesh.

#### [Insert Table 4]

As most micro-level studies show, the remittances directly augment household income and increase consumption. Thus, although remittances do not seem to have contributed to the macro economy, the increases in income and consumption at the household level have some significant macroeconomic consequences. For example, in a note prepared for the G8 Outreach Event on Remittances in Berlin, Ratha and Mahapatra (2007) state that remittance may have reduced the share of poor people in the population by 6 percentage points in Bangladesh. In a recent study, Raihan *et al* (2009) further show that a 1.7 percentage point reduction in headcount ratio measure of poverty level between 2000 – 05 can be attributed to the growth in remittances. This finding is further corroborated by Vargas-Silva *et al* (2009) who use several different measures of poverty.

Furthermore, it is important to recognize that even though remittance receiving households may not directly invest the funds that they receive through transfers from the migrant member, the increase in consumption itself should work its way through multiplier effect on the aggregate demand and therefore should contribute positively to growth. Also, it has been noted above that the remittance-receiving households save a part of their remittance transfers. Further, there is some evidence that Bangladeshi immigrants also transfer funds directly to the home country in order to save. Over the years, government and banks have been able to attract savings from individual immigrants by creating a number of bonds and special savings accounts aimed at migrants (de Bruyn and Kuddus, 2005). However, the amount transferred directly for investment

is very low.<sup>16</sup> But as long as the savings of the remittance-receiving households and the migrant workers enter the formal financial system in Bangladesh, they are used to finance investment and consequently they contribute to long-run growth. In addition, increasing use of the financial system to transfer funds itself should channel some of these remittance flows into productive investment,

Thus, to assess the macroeconomic impact of remittance transfers, we will present (i) an illustration of the multiplier effects of remittances on sectoral level output using the input-output framework; (ii) some tentative results from a vector autoregressive (VAR) macro model.

## 4.2.1 The multiplier effects of remittances at the sectoral level

Stahl and Habib (1989) analyze the impact of remittances at the sectoral level by using the inputoutput framework. They use survey data from a World Bank study on the expenditure patterns of
remittance-receiving households in Bangladesh and match them to the 47 sectors comprising the
input-output table for Bangladesh. This sectoral distribution of expenditures is imputed to total
remittances inflow data for the years between 1976 and 1988 to obtain corresponding sector-wise
anticipated expenditures out of remittances. Assuming these expenditures to be autonomous
additions to final demand attributable to remittances, they are then multiplied by the output
multiplier matrix  $[I - A + m]^{-1}$  to obtain total output attributable to remittances. Note that here Ais the technical coefficient matrix given by the input-output table, and m is the diagonal matrix
with import coefficients as the diagonal elements. The results for the most important sectors are
summarized in Table 5.

-

<sup>&</sup>lt;sup>16</sup> The previous studies ascribe it to a host of reasons including lack of promotional support in terms of information, advisory, training and other services, lack of ideas about investment opportunities, lack of expertise in the remittance receiving households for running businesses, and high opportunity costs in terms of investment environment abroad.

#### [Insert Table 5]

If the remittances are spent on sectors that have strong forward and backward linkages with many other sectors, the overall impact on output is high. For example, according to our calculations, if a dollar of remittances is spent on forestry, it will lead to an increase of about USD 5 in output. Forest products such as bamboos, woods, canes, are used as intermediate inputs to produce a variety of goods. Thus, an initial expenditure on these products may lead to a much larger increase in overall output.

4.2.2 Some tentative results on the macroeconomic effects of remittances from a VAR model<sup>17</sup>

We now examine the effects of remittances at the macro level by using a vector autoregression (VAR) macro model of the following form:<sup>18</sup>

$$Y_t = A_0 + \sum_{i=1}^p A_i Y_{t-i} + \epsilon_t$$

where Y is an  $n \times 1$  vector of macro variables,  $A_0$  is an  $n \times 1$  vector of constants,  $A_i$  is an  $n \times p$  matrix of autoregressive coefficients of lagged variables, and  $\epsilon$  is an  $n \times 1$  vector of error terms. Although we would like to include a number of important macro variables in this model, limited availability of data for Bangladesh allows us to use the following variables only: *Industrial Production, CPI, Export Receipts, Import Payments, M1 Money Stock, Remittances*, and the *Nominal Exchange Rate* of US Dollar in terms of Bangladeshi Taka. For each variable, we use

<sup>&</sup>lt;sup>17</sup> We call these results "tentative" mainly for two reasons. *First*, the limited availability of data restricts the number of variables and the length of the sample period we could use in our VAR estimation. *Second*, the quality of the data used are of suspect. Sometimes data collected from two different agencies do not quite match. There are data discontinuities. Data on some of the series are not documented well.

<sup>&</sup>lt;sup>18</sup> VAR macro models are very flexible (and, therefore, somewhat popular) in that they can be used to examine relationships between variables without subscribing to any particular theory about such relationships. However, the specification of the model as regards to what endogenous variables and how many lags of those variables are to be included is a contentious issue that the researchers must pay attention to. For a discussion on VAR models, see Enders (2004).

monthly data for a period between July 1994 and December 2008. The data are seasonally adjusted. We conduct Augmented Dickey Fuller (ADF) Test on each series to determine its stochastic trending properties. Except for *M1* and *Remittances*, all other series are found to be unit root processes. Therefore, we use their stationary forms. That is, we use log first differences of all series including *M1* and *Remittances*. We estimate equal lag length VAR with lags of up to 6 months.<sup>19</sup> We then derive the generalized impulse responses of each of the variables to a one standard deviation shock to remittance growth.<sup>20</sup> Figure 5 presents the generalized impulse responses for 12 months.

#### [Insert Figure 5]

As we see from the figure, a one standard deviation shock to the growth of remittances has significant positive impact on the growth of industrial production, export growth, and the change in nominal exchange rate in month 1. However, the effects quickly dissipate after the second month.<sup>21</sup> Note that since we include CPI inflation in the model, these results should be interpreted as real effects of a shock to real remittance growth. It is hard to speculate the actual mechanism through which these macro variables are affected by remittance growth in Bangladesh without exploring more on the structure of the economy. Also, it is imperative to use a more general VAR specification with additional endogenous macro variables. But given the data limitations, it is outside the scope of the current study. Thus, the results presented in Figure

-

<sup>&</sup>lt;sup>19</sup> Because of the short sample period, we have used 6 lags. However, with 12 lags, the results do not change qualitatively.

One advantage of generalized impulse responses is that, unlike impulse responses derived from Cholesky decomposition, they do not depend on the ordering of the endogenous variables.

<sup>&</sup>lt;sup>21</sup> These transitory effects are reminiscent of an aggregate demand shock. However, in the light of the existing literature, it is not clear why remittances would have a positive impact on export growth. The literature (e.g. Amuedo-Dorantes and Pozo, 2004) argues that large remittances reduce export competitiveness through exchange rate appreciation.

5 should be taken to be indicative of potential effects of remittances on the overall economy and should not be overemphasized as evidence of precise effects on the respective macro variables.

#### 5. Concluding Remarks

The officially recorded number of migrant workers from Bangladesh to over 140 countries during more than three decades since the mid-1970s stands at over 6.7 million. Most of these workers are temporary migrants working mainly in Middle East and Southeast Asia. This mass movement of temporary migrant workers has, to some extent, eased unemployment pressures on over-burdened labor market of highly populated Bangladesh. More importantly, the remittance transfers from these migrant workers have reached a phenomenal level of about 12 percent of GDP in Bangladesh. The existing studies have shown that most of these remittance transfers augment household income and are used for consumption. However, there has been evidence to show that these remittances have helped reduce poverty in Bangladesh. The analysis presented in this paper further indicates that these transfers may have significant effects on other macroeconomic variables as well.

As pointed out in the paper, international migration of temporary workers from Bangladesh has been a key strategy of the government's employment policy. A country with half of the U.S. population and less than 1 percent of the U.S. GDP, Bangladesh does not have too many options. Emigration of a large segment of the population to high or middle income countries has been suggested as a way of eradicating abject poverty (Moses, 2009). The remittances received from the migrant workers has been significantly large in recent years. It is important to understand how these transfers impact the economy at the macro level so that appropriate policies can be

formulated to ensure their optimal utilization. Furthermore, there is hardly any study that examines the overall impact of international migration of workers from Bangladesh. For example, what is its impact on domestic labor markets in terms of employment and wages? How does it affect productivity and growth? Our future research intends to examine in details the macroeconomic impacts of labor migration and remittances in Bangladesh.

#### References

- Afsar, R. 2003. "Internal Migration and the Development Nexus: The Case of Bangladesh." Paper presented at the Conference on Migration, Development, and Pro-poor Policy Choices in Asia, Dhaka, 22-24 June.

  (http://www.livelihoods.org/hot\_topics/docs/dhaka\_cp\_6.pdf)
- Afsar, R. M. Yunus, and A.B.M.S. Islam. 2002. Are Migrants after the "Golden Deer"? A Study on Cost-Benefit Analysis of Overseas Migration by Bangladeshi Labour. International Organization for Migration (IOM), Regional Office for South Asia, Dhaka.
- Al Hasan, Rashed. 2006. "Harnessing Remittances for Economic Development of Bangladesh." *INAFI Bangladesh Working Paper Series*, No. 1
- Amuedo-Dorantes, Catalina and Susan Pozo. 2004. "Workers Remittances and the Real Exchange Rate: A Paradox of Gifts." World Development 32 (8): 1407 17.
- Bahar, Habibullah, Abdul Awwal Sarker and Ballal Hossain. 2006. "The Flow of Workers' Remittances in Bangladesh:Performance, Challenges and Policy Options." *Draft Working Paper*, Bangladesh Bank, Dhaka.
- Barua, Shubhasish, Md. Alauddin Majumder, and Md. Akhtauzzaman. 2007. "Determinants of Workers' Remittances in Bangladesh: An Empirical Study." *Working Paper Series*: WP 0713, Policy Analysis Unit, Bangladesh Bank.`
- de Bruyn, Tom and Umbareen Kuddus. 2005. *Dynamics of Remittance Utilization in Bangladesh*. IOM Migration Research Series, No. 18. Geneva (Switzerland0: International Organization for Migration.
- Enders, Walter. 2004. *Applied Econometric Time Series*. Second Edition. New York: John Wiley & Sons, Inc.
- Hussain, Zahid and Farria Naeem. 2010. "Remittances in Bangladesh: Determinants and 2010 Outlook." *End Poverty in South Asia Blog* (http://blogs.worldbank.org/endpovertyin southasis), The World Bank.
- Joarder, Mohammad Abdul Munim, Syed Hasanuzzaman. 2008. "Migration decision from Bangldesh: permanent versus temporary." *Asia Europe Journal* 6: 531-545.
- Mohapatra, Sanket, George Joseph and Dilip Ratha. 2009. "Remittances and Natural Disasters: Ex-post Response and Contribution to Ex-ante Preparedness." *Policy Research Working Paper* 4972, The World Bank.
- Moses, Jonathon W. 2009. "Leaving Poverty Behind: A Radical Proposal for Developing Bangladesh Through Emigration." *Development Policy Review* 27 (4): 457-479.
- Murshid, K.A.S., K Iqbal, and M. Ahmed. 2002. *A Study on Remittance Inflows and Utilization*. International Organization for Migration (IOM), Regional Office for South Asia, Dhaka.

- Rahman, Md Mizanur and Brenda S.A. Yeoh. 2006. "The Social Organization of Remittances: Channelling Remittances from East and Southeast Asia to Bangladesh." *Asian Meta Centre Research Paper Series*, No. 20.
- Raihan, Selim, Bazlul H. Khondker, Guntur Sugiyarto, and Shikha Jha. 2009. "Remittances and Household Welfare: A Case Study of Bangladesh." *ADB Economics Working Paper Series*, No. 189, Asian Development Bank.
- Ratha, Dilip and Sanket Mohapatra. 2007. "Increasing the Macroeconomic Impact of Remittances on Development." *Note prepared for the G8 Outreach Event on Remittances*, Berlin, November 28-30.
- Ruiz, Isabel and Carlos Vargas-Silva. 2009. "To Send, or Not to Send: That is the Question. A Review of the Literature on Workers' Remittances." *Journal of Business Strategies*, Vol. 26 (1): 73-98.
- Sayan, Serdar. 2006. "Business Cycles and Workers' Remittances: How Do Migrant Workers Respond to Cyclical Movements of GDP at Home?" *IMF Working Paper*: WP/06/52.
- Sharma, Manohar and Hassan Zaman. "Who Migrates Overseas and Is It Worth Their While? An Assessment of Household Survey Data from Bangladesh." *Policy Research Working Paper* 5018. The World Bank.
- Siddiqui, Tasneem and Chowdhury R. Abrar. 2001. "Migrant Worker Remittances and Micro-Finance in Bangladesh." *Social Finance Programme Working Paper* No. 38, International Labour Office.
- Siddiqui, Tasneem. 2004. "Efficiency of Migrant Workers' Remittance: The Bangladesh Case." Manila: Asian Development Bank.

- Stahl, Charles W. and Ahsanul Habib. 1989. "The Impact of Overseas Workers' Remittances on Indigenous Industries: Evidence from Bangladesh." *The Developing Areas*, XXVII-3, 269-285.
- Vargas-Silva, Carlos, Shikha Jha, and Guntur Sugiyarto. 2009. "Remittances in Asia: Implications for the Fight against Poverty and the Pursuit of Economic Growth." *ADB Economics Working Paper Series*, No. 182, Asian Development Bank.
- World Bank. 2006. Global Economic Prospects, World Bank, Washington D.C.

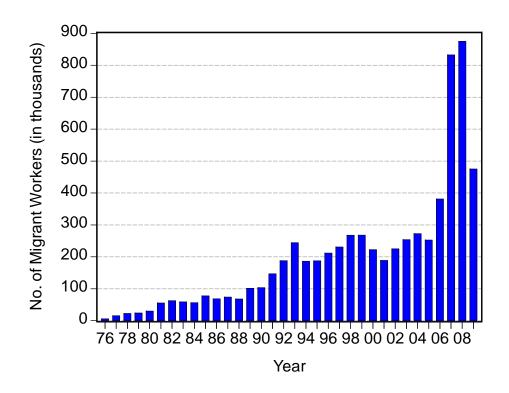


Figure 1: Total Number of International Migrant Workers from Bangladesh: 1976 - 2009

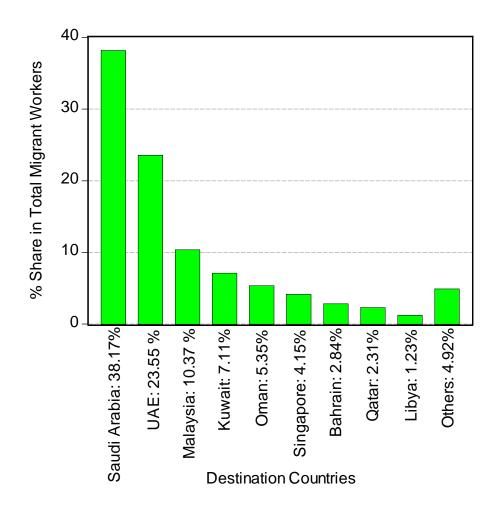


Figure 2: International Migrant Workers from Bangladesh by Country of Destination (in Percentages): 1976-2009

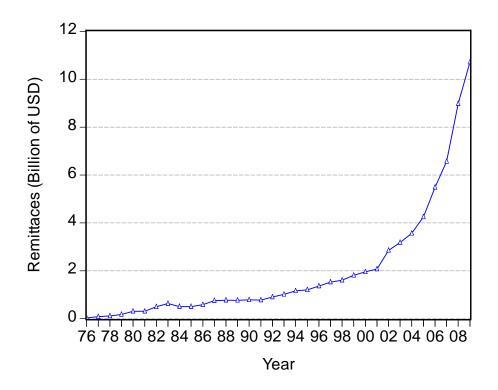


Figure 3: Remittance Flows into Bangladesh: 1976 – 2009

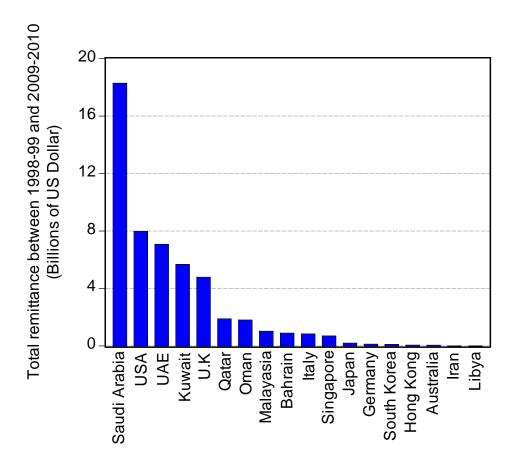


Figure 4: Remittance flow into Bangladesh by country of origin: total between 1998-2009

# Generalized Impulse Responses to a One S.D. Shock to Remittances

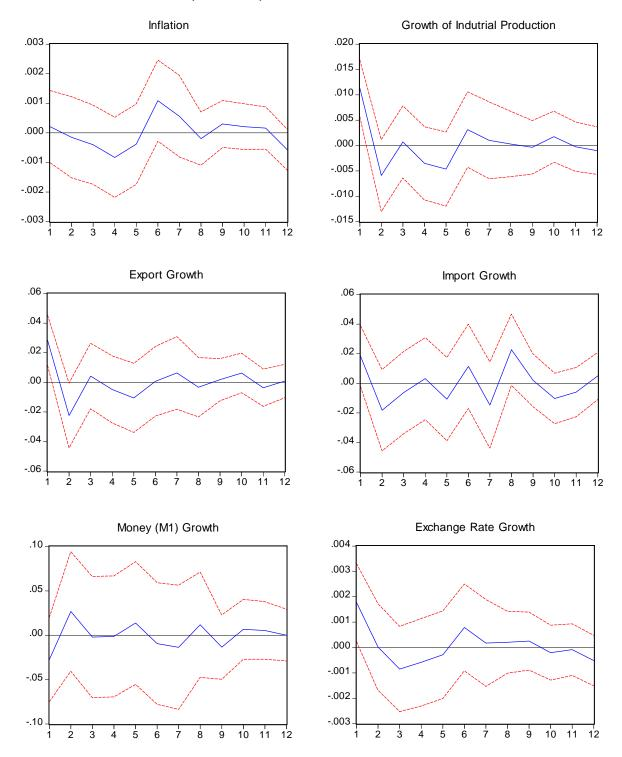


Figure 5: Generalized Impulse Responses from a Vector Autoregression Macroeconomic Model

Table 1: Number of Migrant Workers from Bangladesh by Country of Destination: 1976 - 2009

	Country							3.41	Tatal														
Year	KSA	UAE	Kuwait	Oman	Qatar	Bahrain	Lebanon	Jordan	Libya	Sudan	Malaysia	Singapore	S. Korea	UK	Italy	Japan	Egypt	Brunei	Mauritius	Romania	Others	Misc. Clearance	Total Employment
1976	217	1,989	643	113	1,221	335	-	-	173	-	-	-	-	-	-	-	-	-	-	-	1,396	-	6,087
1977	1,379	5,819	1,315	1,492	2,262	870	-	-	718	-	-	-	-	-	-	-	-	-	-	-	1,870	-	15,725
1978	3,212	7,512	2,243	2,877	1,303	762	-	-	2,394	-	23	-	-	-	-	-	-	-	-	-	2,483	-	22,809
1979	6,476	5,069	2,298	3,777	1,383	827	-	-	1,969	-	-	110	-	-	-	-	-	-	-	-	2,586	-	24,495
1980	8,695	4,847	3,687	4,745	1,455	1,351	-	-	2,976	-	3	385	-	-	-	-	-	-	-	-	1,929	-	30,073
1981	13,384	6,418	5,464	7,352	2,268	1,392	ı	-	4,162	-	-	1,083	-	-	-	-	-	-	-	-	14,264	-	55,787
1982	16,294	6,863	7,244	8,248	6,252	2,037	ı	-	2,071	-	-	331	-	-	-	-	-	-	-	-	13,422	-	62,762
1983	12,928	6,615	10,283	11,110	7,556	2,473	ı	-	2,209	-	23	178	-	-	-	-	-	-	-	-	5,845	-	59,220
1984	20,399	5,185	5,627	10,448	2,726	2,300	-	-	3,386	-	-	718	-	-	-	-	-	-	-	-	5,925	-	56,714
1985	37,133	8,336	7,384	9,218	4,751	2,965	1	-	1,514	-	-	792	1	-	-	-	-	-	-	-	5,601	-	77,694
1986	27,235	8,790	10,286	6,255	4,847	2,597	1	-	3,111	-	530	25	1	-	-	-	-	-	-	-	4,982	-	68,658
1987	39,292	9,953	9,559	440	5,889	2,055	-	-	2,271	-	-	1	1	1	-	-	-	-	-	-	4,558	-	74,017
1988	27,622	13,437	6,524	2,219	7,390	3,268	-	-	2,759	-	2	-	-	-	-	-	-	-	-	-	4,900	-	68,121
1989	39,949	15,184	12,404	15,429	8,462	4,830	-	-	1,609	-	401	229	-	-	-	-	-	-	-	-	3,227	-	101,724
1990	57,486	8,307	5,957	13,980	7,672	4,563	-	-	471	-	1,385	776	-	-	-	-	-	-	-	-	3,217	-	103,814
1991	75,656	8,583	28,574	23,087	3,772	3,480	-	-	1,124	-	1,628	642	-	-	-	-	-	-	-	-	585	-	147,131
1992	93,132	12,975	34,377	25,825	3,251	5,804	37	-	1,617	-	10,537	313	-	-	-	-	-	228	12	-	16	-	188,124
1993	106,387	15,810	26,407	15,866	2,441	5,396	37	-	1,800	-	67,938	1,739	1	-	-	-	-	328	12	-	347	-	244,508
1994	91,385	15,051	14,912	6,470	624	4,233	382	-	1,864	-	47,826	391	1,558	-	-	-	-	1,335	26	-	269	-	186,326
1995	84,009	14,686	17,492	20,949	71	3,004	406	-	1,106	-	35,174	3,762	3,315	-	-	-	-	2,659	229	-	681	-	187,543
1996	72,734	23,812	21,042	8,691	112	3,759	490	-	1,966	-	66,631	5,304	2,759	-	-	-	-	3,062	196	-	1,156	-	211,714
1997	106,534	54,719	21,126	5,985	1,873	5,010	907	-	1,934	-	2,844	27,401	889	-	-	-	-	303	238	-	1,314	-	231,077
1998	158,715	38,796	25,444	4,779	6,806	7,014	1,389	-	1,254	8	551	21,728	578	-	-	-	-	169	16	-	420	-	267,667
1999	185,739	32,344	22,400	4,045	5,611	4,639	219	-	1,744	16	-	9,596	1,501	-	-	7	-	1	139	-	181	-	268,182
2000	144,618	34,034	594	5,258	1,433	4,637	-	-	1,010	54	17,237	11,095	990	-	-	22	9	1,420	271	-	4	-	222,686
2001	137,248	16,252	5,341	4,561	223	4,371	1	-	450	153	4,921	9,615	1,561	-	-	19	3	2,958	272	-	1,017	-	188,965
2002	163,269	25,462	15,769	3,854	552	5,421	2	1,829	1,574	136	85	6,856	28	-	19	37	17	154	59	-	133	-	225,256
2003	162,131	37,346	26,722	4,029	94	7,482	3	2,128	2,855	784	28	5,304	3,771	166	28	12	26	980	-	-	301	-	254,190
2004	139,031	47,012	41,108	4,435	1,268	9,194	-	6,022	606	923	224	6,948	215	2,055	550	47	33	1,802	44	-	2,859	8,582	272,958
2005	80,425	61,978	47,029	4,827	2,114	10,716	14	9,101	972	885	2,911	9,651	223	2,793	950	79	207	191	1,381	-	4,015	12,240	252,702
2006	109,513	130,204	35,775	8,082	7,691	16,355	821	2,822	104	2,380	20,469	20,139	992	1,625	1,428	174	639	496	2,090	-	8,995	10,722	381,516
2007	204,112	226,392	4,212	17,478	15,130	16,433	3,541	494	1,480	1,726	273,201	38,324	39	972	10,950	164	1,068	1,186	3,658	-	1,827	10,222	832,609
2008	132,124	419,355	319	52,896	25,548	13,182	8,444	682	5,067	170	131,762	56,581	1,521	952	6,928	133	1,891	1,054	3,071	830	1,631	10,914	875,055
2009	14,666	258,348	10	41,704	11,672	28,426	13,941	1,691	22,742	514	12,402	39,581	1,474	1,253	5,339	39	3,018	2,699	1,826	229	5,219	8,485	475,278
Total	2,573,129	1,587,483		360,524	155,723	191,181	30,633	24,769	83,062	7,749	698,736	279,597	21,414	9,816	26,192	733	6,911	21,025	13,540	1,059	107,175	61,165	6,741,187
%	38.17	23.55	7.11	5.35	2.31	2.84	0.45	0.37	1.23	0.11	10.37	4.15	0.32	0.15	0.39	0.01	0.10	0.31	0.20	0.02	1.59	0.91	

Source: Bureau of Manpower, Employment and Training (BMET), Bangladesh

Table 2: Workers' Remittances into Bangladesh by Country of Origin: 1998-99 – 2009-10 (millions of US Dollar)

Country	1998- 1999	1999- 2000	2000- 2001	2001- 2002	2002- 2003	2003- 2004	2004- 2005	2005- 2006	2006- 2007	2007- 2008	2008- 2009	2009- 2010	Total
Bahrain	38.94	41.8	44.05	54.12	63.72	61.11	67.18	61.29	79.96	138.2	157.43	98.69	906.49
Kuwait	230.22	245.01	247.39	285.75	338.59	361.24	406.8	454.38	680.7	863.73	970.75	602.67	5687.23
Oman	91.93	93.01	83.66	103.27	114.06	118.53	131.32	153	196.47	220.64	290.06	218.72	1814.67
Qatar	63.94	63.73	63.44	90.6	113.55	113.64	136.41	161.43	233.17	289.79	343.36	222.94	1896
K.S.A.	685.49	916.01	919.61	1147.95	1254.31	1386.03	1510.46	1562.21	1734.7	2324.23	2859.09	1985.13	18285.22
U.A.E.	125.34	129.86	144.28	233.49	327.4	373.46	442.24	512.64	804.84	1135.14	1754.92	1100.45	7084.06
Libya	0.14	0.04	0.1	0	0.16	0.13	0.27	0.16	2.61	0.36	1.25	1.01	6.23
Iran	0.19	0	0	0	0.22	0.38	0.52	1.68	2.36	3.24	3.28	2.74	14.61
Sub total for Middle East	1236.2	1489.5	1502.5	1915.2	2212	2414.5	2695.2	2906.8	3734.8	4975.3	6380.1	4232.4	35694.51
Australia	0	0	0	2.28	3.38	4.79	7.15	8.89	11.34	13.11	6.78	5.21	62.93
Hong Kong	5.13	5.15	3.96	3.99	4.77	5.92	5.63	5.37	6.15	8.1	9.09	5.46	68.72
Italy	0	0.22	0.41	0.35	19.32	27.16	41.38	78.43	149.65	214.46	186.9	128.3	846.58
Malaysia	67.52	54.04	30.6	46.85	41.4	37.06	25.51	19.05	11.84	92.44	282.22	328.13	1036.66
Singapore	13.07	11.63	7.84	14.26	31.06	32.37	47.69	61.32	80.24	130.11	165.13	112.59	707.31
U.K.	54.04	71.79	55.7	103.31	220.22	297.54	375.77	517.39	886.9	896.13	789.65	524.91	4793.35
U.S.A.	239.41	241.3	225.62	356.24	458.05	467.81	557.31	701.37	930.33	1380.08	1575.22	845.35	7978.09
Germany	5.14	4.7	3.84	6.11	9.57	12.12	10.1	10.95	14.91	26.87	19.32	11.6	135.23
Japan	39.42	34.56	10.74	14.14	18.24	18.73	15.99	8.71	10.17	16.29	14.12	9.25	210.36
S.Korea	1.87	0.52	0.33	0.79	3.93	5.19	18.41	16.4	17.08	19.69	18.33	15.25	117.79
Others	43.95	35.95	40.53	37.63	40.02	48.76	48.15	92.56	125.05	142.17	242.36	267.19	1164.32
Sub total for regions other than Middle East	469.55	459.86	379.57	585.95	849.96	957.45	1153.1	1520.4	2243.7	2939.5	3309.1	2253.2	17121.34
Total	1705.7	1949.3	1882.1	2501.1	3062	3372	3848.3	4427.2	5978.5	7914.8	9689.3	6485.6	52815.85

Source: Bangladesh Bank

Table 3 Percentage Distribution of Remittances by Expenditure Categories

Expenditure categories	Range of percentage share of remittances spent				
Food and clothing	20-36				
Purchase of land	3-40				
Home construction and repair	2-30				
Repayment of loans	10-19				
Wedding and other social ceremonies	0-10				
Education	0-5				
Savings	3-7				
Funding other people's migration	0-7				
Investment in business	0-5				
Health care	0-4				

Source: Compiled from various studies

Table 4: Comparison of Remittances with Key Macro Variables

	Remittances as a percentage share of									
Year	GDP	FDI	Merchandise	Foreign						
	ODI	TDI	Exports	Aid						
2000	4.15	337.88	34.97	1						
2001	4.41	584.21	36.11	151.2805						
2002	5.98	867.44	52.32	197.4889						
2003	6.12	907.38	51.01	200.4814						
2004	6.30	774.39	47.00	344.8075						
2005	7.05	502.94	50.03	285.0349						
2006	8.86	691.56	47.08	-						
2007	9.60	986.19	51.61	402.6996						
2008	11.37	826.80	64.59	435.451						

Source: Authors' calculations using data obtained from UNCTAD, Bangladesh Bank, and the World Bank

Table 5. Remittance Induced Output in Bangladesh

	Increase in output when USD1 of remittances is spent (in USD)
Rice	1.09
Other crop	1.21
Live stock	1.34
Fisheries	1.00
Forestry	4.91
Leather	1.18
Wood	1.52
Miscellaneous industries	2.67
Urban house	1.10
Rural house	1.04
Petroleum	1.73
Electricity	1.42
Transport service	1.74
Banking service	1.37
Other service	1.11

Source: Authors' calculations from the results reported in Stahl & Habib (1989)